



ARTICULATED TRUCK





HORSEPOWER Gross: 332 HP 248 kW Net: 324 HP 242 kW PAYLOAD 30.9 US tons 28.0 metric tons **BODY CAPACITY** Heaped (SAE 2:1): 22.4 yd³ 17.1 m³

WALK-AROUND



Photos may include optional equipment.

HORSEPOWER

Gross: 332 HP 248 kW Net: 324 HP 242 kW PAYLOAD 30.9 US tons 28.0 metric tons BODY CAPACITY Heaped (SAE 2:1): 22.4 yd³ 17.1 m³



PRODUCTIVITY ON DEMAND

KOMATSU

Komatsu Traction Control System (KTCS) automatically engages the inter axle lock and the KTCS braking to provide optimal traction in soft ground conditions. Selectable working modes for Economy and Power allow machine performance to be adjusted depending on operator's demand and operating conditions.

Komatsu SAA6D125E-7 variable geometry turbocharged and aftercooled 11.04 liter diesel engine is EPA Tier 4 Final emissions certified.

- · Heavy duty Selective Catalytic Reduction (SCR) system
- Diesel Exhaust Fluid (DEF) system
- Komatsu Diesel Particulate Filter (KDPF) system
- Heavy duty cooled Exhaust Gas Recirculation (EGR) system
- · Electronic control system seamless to the operator
- Variable Geometry Turbocharger (VGT) system
- Heavy duty High Pressure Common Rail (HPCR) fuel injection system

Variable Geometry Turbocharger (VGT) uses a hydraulic actuator to provide optimum air flow under all speed and load conditions.

Komatsu Diesel Particulate Filter (KDPF) and Selective Catalytic Reduction (SCR) systems reduce particulate matter and NOx while providing automatic regeneration that does not interfere with daily operation.

Fluid neutral or better

Fuel & DEF total consumption is less than fuel consumed by prior model.

Advanced diagnostic system continuously monitors machine operation and vital systems to identify machine issues and assist with troubleshooting.

Large LCD color monitor panel:

- 7" high resolution screen
- · Provides "Ecology Guidance" for fuel efficient operation

Wide, spacious cab with excellent visibility:

- Center-located operator's seat
- Short nose design
- The rounded engine hood provides improved front visibility.
- Color rearview monitoring system
- The wide cab offers a comfortable operator and passenger environment

For operator comfort:

- · Low noise cab through improved sealing with integrated floor.
- Interior noise level 73 dB(A)
- Air suspension seat
- · Radio with AUX terminal

The **KOMTRAX®** telematics system is standard on Komatsu equipment with no subscription-fee's throughout the life of the machine. Using the latest wireless technology, **KOMTRAX®** transmits valuable information such as location, utilization, and maintenance records to a PC or smartphone app. Custom machine reports are provided for identifying machine efficiency and operating trends. **KOMTRAX®** also provides advanced machine troubleshooting capabilities by continuously monitoring machine health.

Komatsu designed, electronically controlled transmission for a comfortable ride.

F6-R2 counter-shaft type transmission with K-ATOMiCS (Komatsu Advanced Transmission with Optimum Modulation Control System).

High capacity, reliable, continuously cooled, wet type multiple-disc brakes and retarder:

- · Fully hydraulic controlled wet multiple-disc brakes
- Retarder absorbing capacity (continuous descent) 392 kW 526 HP

Hydro-pneumatic suspension for all terrains.

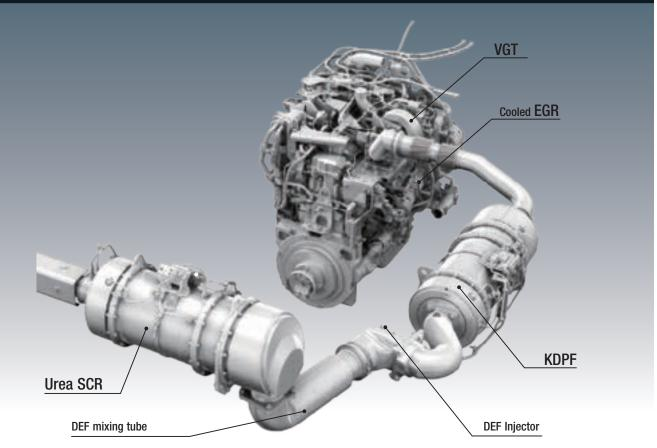
The hydro-pneumatic suspension on both front and rear suspensions assures a comfortable ride even over rough terrain.

Easy-to-load body:

- Heaped capacity 17.1 m³ 22.4 yd³
- Low loading height 2830 mm 9'3"
- High strength body constructed of thick wear-resistant steel having 400 Brinell hardness.

PERFORMANCE FEATURES

KOMATSU NEW ENGINE TECHNOLOGIES



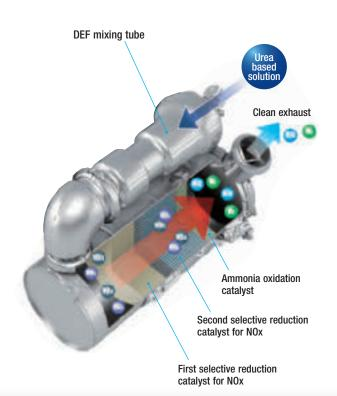
New Tier 4 Final Engine

The Komatsu SAA6D125E-7 engine is EPA Tier 4 Final emissions certified and provides exceptional performance while reducing fuel consumption. Based on Komatsu proprietary technologies developed over many years, this new diesel engine reduces nitrogen oxides (NOx) by more than 80% when compared to Tier 4 interim levels. Through the in-house development and production of engines, electronics, and hydraulic components, Komatsu has achieved great advancements in technology, providing high levels of performance and efficiency in virtually all applications.

Technologies Applied to New Engine

Heavy-duty aftertreatment system

This new system combines a Komatsu Diesel Particulate Filter (KDPF) and Selective Catalytic Reduction (SCR). The SCR NOx reduction system injects the correct amount of DEF at the proper rate, thereby decomposing NOx into non-toxic water (H₂O) and nitrogen gas (N₂).

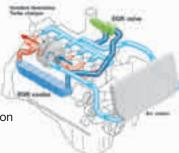


300-5

Heavy-duty cooled Exhaust Gas Recirculation (EGR) system

The system recirculates a portion of exhaust gas into the air intake and lowers combustion temperatures, thereby

reducing NOx emissions. EGR gas flow has been decreased for Tier 4 Final with the addition of SCR technology. The system achieves a dynamic reduction of NOx, while helping reduce fuel consumption below Tier 4 Interim levels.




Advanced Electronic Control System

The electronic control system performs high-speed processing of all signals from sensors installed in the vehicle providing total control of equipment in all conditions of use. Engine condition information is displayed via an on-board network to the monitor inside the cab, providing necessary information to the operator. Additionally, managing the information via KOMTRAX helps customers keep up with required maintenance.

Variable Geometry Turbocharger (VGT) system

The VGT system features proven Komatsu designed hydraulic technology for variable control of air-flow and supplies optimal air according to load conditions. The upgraded version provides better exhaust temperature management.



Heavy-Duty High-Pressure Common Rail (HPCR) Fuel Injection System

The system is designed to achieve an optimal injection of high-pressure fuel by means of computerized control, providing close to complete combustion to reduce PM emissions. While this technology is already used in current engines, the new system uses high pressure injection, thereby reducing both Particulate Matter (PM) emissions

and fuel consumption over the entire range of engine operating conditions. The Tier 4 Final engine has advanced fuel injection timing for reduced fuel consumption and lower soot levels.



PERFORMANCE FEATURES

Low Fuel Consumption

A variable displacement piston pump consumes engine power only as needed to eliminate unnecessary Power Take-Off (PTO) inefficiencies. Design improvements to the drive axles as well as the transmission have been implemented to reduce driveline parasitic losses. The electronic engine control has been updated with the inception of the SCR technology to conform to EPA Tier 4 Final emissions standards. All of these factors combine to allow for the new HM300 to operate at the same performance level as its predecessor while improving fuel efficiency. The quantity of diesel fuel and DEF consumed by the HM300-5 is less than the quantity of fuel alone consumed by the previous model.

Komatsu Auto Idle Shutdown

Komatsu auto idle shutdown automatically shuts the engine down after idling for a set period of time to reduce unnecessary fuel consumption and exhaust emissions. The amount of time before the engine is shutdown can be easily

programmed from 5 to 60 minutes.



Selectable Working Modes

The operator can choose between two working modes, Economy Mode or Power Mode, according to their work demand and conditions.

Power mode

Appropriate for higher production jobs and uphill hauling applications. The power mode increases the engine maximum output and raises the upshift and downshift engine speeds during operation.

Economy mode

EX e

Appropriate for lighter work on flat ground. The economy mode lowers the engine maximum output along with lowering the upshift and downshift engine

speeds during operation.



Large Capacity Body

The HM300-5 has a heaped body capacity of 17.1 m³ **22.4 yd³**. The low loading height of 2830 mm **9'3"** enables easy loading. The body is built of high strength, wear-resistant steel with a Brinell hardness of 400 and the body shape provides excellent load stability. HM300's frame employs a rigid box structure utilizing high tensile strength steel, and is rugged enough for the toughest jobs.



Komatsu Designed Electronically Controlled Countershaft Transmission

The Komatsu designed electronically controlled transmission called K-ATOMiCS has been a success in Komatsu's dump trucks. The electronic clutch modulation system ensures proper clutch pressure when the clutch is engaged. The total control system controls both the engine and the transmission by monitoring the vehicle conditions. This high technology system assures smooth shifts with minimal shock and maximizes the power train life.





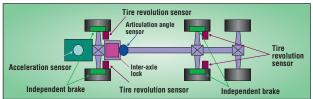
Komatsu Traction Control System (KTCS)

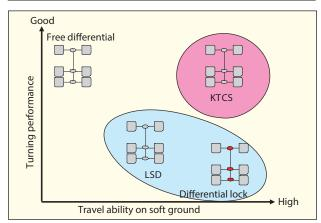
The KTCS was developed by Komatsu to allow for maximum machine performance in soft and slippery ground conditions. Komatsu leveraged its prior experience with the traction control systems in bulldozers and rigid dump trucks to develop this system for use in articulated dump trucks.

The KTCS monitors the wheel speeds on the front and middle axles. If the system detects wheel slip, it will automatically engage the inter axle lock to improve machine performance. If the machine continues to detect wheel slip it will brake the wheel that slip was detected on. It will continually monitor the wheel speeds and engage the brakes as necessary.

KTCS is automatically activated and deactivated.

The inter-axle lock can also be engaged by the operator via a rocker switch located on the dash panel.





Payload Meter (PLM)

A payload meter is included as standard equipment on the new HM300-5. The payload tonnage is displayed on the Machine Monitor and is visible to the haul truck operator. An external display lamp mounted on the top of the cab communicates payload status to the loader operator. The external display lamp indicator lights are visible from both sides of the truck so it is always in sight of the loader operator.

PLM data is transmitted by KOMTRAX and can be accessed via the internet. Detailed data is stored in the truck's controller and can be directly downloaded from the truck to a PC.



External display lamp



Payload display

GENERAL FEATURES



Rear View Monitoring System

The rear view camera and monitor are equipped as standard.



Rear view monitor



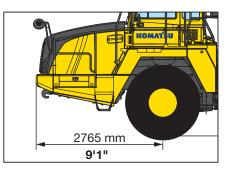
Rear view camera

Center-located Operator Seat

Placing the seat at the center of the operator's cabin provides a wide view of the working area.

Short Nose

The layout of the cooling system allows for a short nose shape and increases the operator's field of view.



Round Convex Mirrors and Standard Heated Rear View Mirrors

Round convex mirrors provide a wide viewing angle directly in front of the hood. The heated rear view mirrors can be easily folded and are standard.





Heated mirror (standard)

Built-in ROPS/FOPS Cab

These structures conform to ISO 3471 ROPS (Roll-Over Protective Structure) standard, and ISO 3449 FOPS (Falling Objects Protective Structure : Level II) standard.

Secondary Engine Shutdown Switch

The engine shutdown switch is added in the cab for emergency use.



LED Rear Combination Lamps (Standard)

Long-life LED stop, tail and turn signal lamps are standard.



LED lamp

Hydraulically Controlled Wet Multiple-disc Brakes and Retarder

Wet multiple-disc brakes with proven performance in other Komatsu dump trucks are tailored for use in the HM300-5. The large-capacity, continuously cooled, wet-multiple disc brakes also function as a highly responsive retarder which gives the operator greater confidence at higher speeds when travelling downhill.

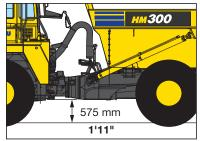
Retarder Absorbing Capacity (continuous descent): 392 kW **526 HP**

Secondary Steering

The secondary steering system is automatically activated if the hydraulic pressure of the steering hydraulic circuit lowers due to a failure in the hydraulic system. This can also be activated manually by the secondary steering switch in the cab. The pilot lamp on the LCD monitor tells the operator that the system is operable when turning the key switch on. Conform to : ISO 5010, SAE J1511

Ground Clearance

The lowest surface of the hitch is higher than the front axle differential gear housing, maximizing the HM300's ground clearance.





WORKING ENVIRONMENT



Ergonomic Comfort

Ergonomically designed curved dashboard allows switches to be arranged so that they are in easy reach of the operator.



Low Noise Design

The large cab is mounted with Komatsu's unique ROPS/FOPS viscous mounts. The low-noise engine, hydraulically driven fan, and hydraulic pumps are mounted with rubber cushions, and the cab sealing is designed to provide a quiet, low-vibration, dustproof, and comfortable operating environment.

Operator's ear noise (ISO6396) **73 dB (A)** Dynamic noise level (outside) **108 dB (A)**

Air Suspension Seat

The air suspension, fabric-covered seat is adjustable to the operator's weight and is provided standard. The air

suspension seat dampens vibrations transmitted from the machine and reduces operator fatigue. The seat is heated for operator comfort.



3 Point Seat Belt

A three-point seat belt is standard

equipment. The seat belt can be converted to a two-point lap belt.

Foldable Passenger Seat

The cushion and the back rest of the passenger seat are foldable. Folding the cushion allows the operator to easily come in and out of the cab and allows easy access to the recirculation filter of the air

conditioner. Folding the backrest allows easy access to the storage behind the seat.

Tilt-away Steering Column

The tilt steering column and telescopic steering wheel allow the operator to set the steering wheel to the desired position. The tilt mechanism incorporates a spring-assist for easy adjustment.



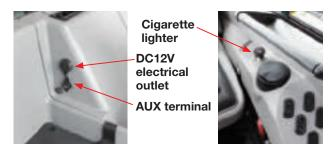


Radio with AUX Terminal

By connecting an auxiliary device to this plug, the operator can hear sound through the speakers in the cab.

Two DC12V Electrical Outlets

Two DC12 volt outlets are standard in the operators cab. A 12 volt cigarette lighter is located on the front side of the right console and an additional 12 volt outlet is located on the rear right corner behind the operator seat.



Hydro-pneumatic Suspension

The front axle hydro-pneumatic suspension employs "De Dion" type design, allowing the machine to ride more smoothly over rough terrain. The rear-axles are mounted on a dynamic equalizer structure equipped with hydro-pneumatic suspension. The entire suspension system delivers a comfortable ride and maximizes productivity.

Electronic Hoist Control

The control lever is short in travel and can be operated with a light effort. A "Kick-out function" eliminates a need to hold the lever in "raise" position. Furthermore, body seating shock is significantly reduced because a sensor detects the body just before seating on the frame and reduces the lowering speed.



INFORMATION & COMMUNICATION TECHNOLOGY

Ecology Guidance

The monitor panel provides guidance to the operator to help promote energy saving operation.

For example, if the operator stops the machine for a long period of time with the engine idling, the message "Avoid excessive engine idling" is displayed on the monitor panel.

- The ecology guidance function displays six (6) messages:
- Avoid Excessive Engine Idling
 Release the Hoist Lever
- Release the Holst Lever
- Operating the Accelerator Pedal with Brake Actuated Lowers Fuel Economy
- Shift Up
- Avoid Operating the Accelerator Pedal with the Body Moving Down
- Avoid Hard Use of Steering

Ecology Gauge

The ecology gauge indicates a momentary fuel consumption rate during operation.

Operating the machine by keeping the gauge within the green zone leads to energy-saving operation.



Energy Saving Operation Guide

The operator can check the operation record, ecology guidance record, and fuel consumption record. The Operation Records indicate the status of the machine for the current day.

The Ecology Guidance Records displays the number of occurrences of each guidance message. During operation, it is requested to reduce the number of occurrences of each guidance message in order to achieve energy-saving operation.

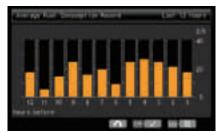
The Average Fuel Consumption Logs graph the fuel consumption for the previous 12 hours (based on service meter reading) and daily fuel consumption for the previous 7 days.

Robing there. Doging the	1.0	
Roor non-Ford Dooring Line		ŧ.
Animal Booking Bann	L.E.	
five Forth Scenary Inter Lieboard Ministry)	1.1	U
	1	ŧ
Adding Boats	1.1	

Operation Records

Long Time Dispirer Milling Trents	
built Pressing Ballof Eard	
Andre Bragging Lood	
Billing in Reconnected	
General resar Africa	

Ecology Guidance Records



Average Fuel Consumption Record



Ecology gauge

Fuel consumption gauge

Machine Monitor

The machine monitor displays various machine information and allows for various settings of the machine.

Switch panel


The switch panel is used to select various LCD unit screens and the air conditioner control screen.

By using the switch panel, you can display various user menus on the LCD unit screen and access the settings of the machine.

Large Multi-Lingual LCD Monitor

A large user-friendly color monitor provides excellent screen visibility through the use of a TFT liquid crystal display that can easily be read at various angles and lighting conditions. A keypad provides simple and easy navigation to machine operation information.







Machine Monitor



7 Ecology gauge 8 Engine coolant temperature gauge 9 Clock 10 Shift indicator

1 Retarder oil temperature gauge

6 Torque converter oil temperature gauge 12 LED indicator

Switch Panel

1 Air conditioner switches / Numeral key pad

2 Function switches

1 Ecology Guidance

- Operation records
- Ecology guidance records
- Average fuel consumption record
- Configurations

2 Machine setting / information

- Radiator fan reverse mode
- · CAC fan reverse mode
- KTCS setting etc.



8 KDPF regeneration

4 SCR information

• Setting regeneration disable

· Operation of manual stationary regeneration

6 Maintenance

· Check and reset of various maintenance intervals

6 Monitor setting

- Language setting (27 languages)
- Rear view monitor setting
- Measurement unit setting
- · Screen brightness adjustment etc.

NAME OF A DESCRIPTION O	1221
C Barries Meriler Stilling	
- Belef Mannes Briddine	
These Addressment	-

MAINTENANCE FEATURES

Ground Access to Filters

The oil filters of the transmission and the brake systems can be serviced from ground level.



Reversible Fan

The radiator fan and Charge Air Cooler (CAC) fan are driven hydraulically. You can reverse the rotation of the radiator fan and/or CAC fan to blow off dirt and dust accumulated on respective cores. Fan reverse mode can be controlled on the monitor.

Tiltable Cab with Power Tilt

The cab can be tilted rearward by 29 degrees to provide easy access to the engine and transmission for service. Electrically-operated cab tilt is standard.



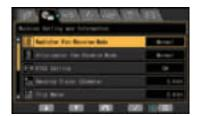
Round Design Engine Hood and Grill

The lightweight resin hood is easy to open and close. The CAC cover is also made of resin.

Electric Fuel Priming Pump

Electric fuel priming pump is equipped as standard.







Easy Access DEF Tank

Located to the rear of the fuel tank, and easy to access.



DEF tank

Battery Disconnect Switch

For machine service work a battery disconnect switch is standard on the HM300-5. This switch can be accessed from ground level.



Maintenance Information

DEF Level and Refill Timing

The DEF level gauge is displayed

continuously on the right side of the monitor screen. In addition, when the refill timing* is reached, the DEF low level guidance appears as a pop up display to inform the operator in real time.

* The Tier 4 Final emission requirements for off-road engines stipulates that the engine output has to be limited when DEF level becomes very low.



DEF level gauge

KOMTRAX EQUIPMENT MONITORING



- KOMTRAX is Komatsu's remote equipment monitoring and management system
- KOMTRAX continuously monitors and records machine health and operational data
- Information such as fuel consumption, utilization, and a detailed history lowering owning and operating cost



- Know when your machines are running or idling and make decisions that will improve your fleet utilization
- Detailed movement records ensure you know when and where your equipment is moved
- Up to date records allow you to know when maintenance is due and help you plan for future maintenance needs



- KOMTRAX data can be accessed virtually anywhere through your computer, the web or your smart phone
- Automatic alerts keep fleet managers up to date on the latest machine notifications



- Knowledge is power make informed decisions to manage your fleet better
- Knowing your idle time and fuel consumption will help maximize your machine efficiency
- Take control of your equipment
 - any time, anywhere



KOMTRAX is standard equipment on all Komatsu construction products







For production and mining class machines.

KOMATSU PARTS & SERVICE SUPPORT

Every new Komatsu Tier 4 Final construction machine is covered.

The Komatsu CARE program covers all new Komatsu Tier 4 Final construction equipment, whether rented, leased or purchased. For the first 3 years or 2,000 hours, whichever occurs first, you'll receive:

- Regular service at 500, 1,000, 1,500 and 2,000-hr. intervals
- DEF tank breather element replacement at 1,000 hours
 DEF and Komatsu Crankcase Ventilation (KCCV) filters
- replacement at 2,000 hours
- 50-point inspection by factory-trained technician at each scheduled interval
- Technician labor
- Fluids, oils, coolant, filters, SCR screen, tank breather and parts
- Technician travel to and from your equipment location

The Komatsu CARE Program also covers Complimentary KDPF exchanges and SCR Maintenance services. For the first 5 years or 9,000 hours, whichever occurs first, you'll receive*:

- Two Complimentary KDPF exchanges at 4,500 hours and 9,000 hour intervals
- Two SCR system services at 4,500 hours and 9,000 hour intervals

Service will be performed by a Komatsu Distributor and only Komatsu genuine fluids and filters will be used.

Komatsu CARE[®] services are available from every Komatsu Distributor in the U.S. and Canada.



Komatsu CARE® – Extended Coverage

- Extended Coverage can provide peace of mind by protecting customers from unplanned expenses that effect cash flow
- Purchasing extended coverage locks-in the cost of covered parts and labor for the coverage period and helps turn these into fixed costs







Komatsu Parts Support

- 24/7/365 to fulfill your parts needs
- 9 parts Distribution Centers strategically located across the U.S. and Canada
- Distributor network of more than 300 locations across U.S. and Canada to serve you
- Online part ordering through Komatsu eParts
- Remanufactured components with same-as-new warranties at a significant cost reduction



Komatsu Oil and Wear Analysis (KOWA)

- KOWA detects fuel dilution, coolant leaks, and measures wear metals
- Proactively maintain your equipment
- Maximize availability and performance
- Can identify potential problems before they lead to major repairs
- Reduce life cycle cost by extending component life

* Refer to the customer certificate for complete programs details and exclusions.

SPECIFICATIONS



Model Type AspirationTurbo-cha Number of cylinders	Water-cooled, 4-cycle arged, after-cooled, cooled EGR
Bore	
Stroke	
Piston displacement	
Horsepower:	
SAE J1995	Gross 248 kW 332 HP
ISO 9249 / SAE J1349	Net 242 kW 324 HP
Rated rpm	2000 rpm
Fan drive type	Hydraulic driven
Maximum torque	
Fuel system	Direct injection
Governor	
Lubrication system:	2
Method	Gear pump, force-lubrication
Filter	Full-flow type
Air cleaner Dry	

*EPA Tier 4 Final emissions certified

TRANSMISSION

Torque converter	elements, 1-stage, 2-phase
TransmissionFull-a	utomatic, counter-shaft type
Speed range 6 sp	eeds forward and 2 reverse
Lockup clutch	
Forward Torque	
direct drive in 1st	lockup and all higher gears
Reverse Torque converter driv	
Shift controlElectronic	shift control with automatic
	clutch modulation in all gear
Maximum travel speed	58.6 km/h 36.4 mph



Full time all wheel drive with Komatsu Traction Control System (K-TCS) Final drive type.....Planetary gear Ratios:

Differential	54
Planetary4.6	67

SUSPENSION SYSTEM

Front H	lydro-pneumatic suspension
Rear	
an	d rubber suspension system
	Combined hydro-pneumatic nd rubber suspension system

STEERING SYSTEM

Type Articulated type, for	ully hydraulic power steering two double-acting cylinders
Secondary steering	Automatically actuated,
	electrically powered
Standard	ISO5010, SAE J1511
Minimum turning radius, wall to wal	
Articulation angle	

	CAE
--	-----

Standard.....ISO3449 (FOPS) ISO3471 (ROPS) **BRAKES**

Service brakesFull-hydraulic control, oil-cooled multiple-disc type on front and center axles StandardISO3450 Parking brakeFront and center axle brakes act as retarder
TypeArticulated type, box-sectioned construction on front and rear Connected by strong torque tubes.
BODY
Capacity: Struck
Material thickness: Bottom
Target area (inside length x width) 5250 mm x 2685 mm 17' 3" x 8' 10" HeatingExhaust heating (option)

HYDRAULIC SYSTEM

Hoist cylinder	Twin, telescopic type
Relief pressure	.30.4 MPa 310 kg/cm ² 4,409 psi
Hoist time	10.5 sec

WEIGHT (APPROXIMATE)

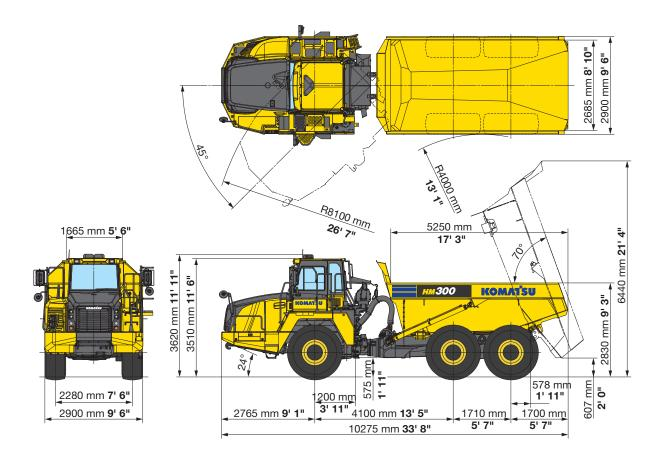
	cle weight	25,395 kg 55,9 53,475 kg 117,8	
Empty:	Center axle		22.5%
Loaded	Center axle		36.0%

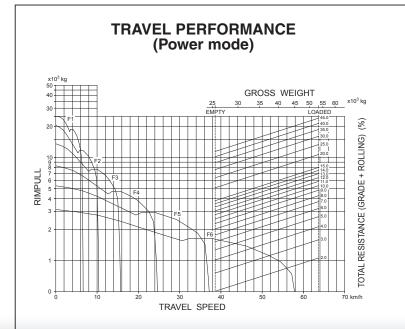


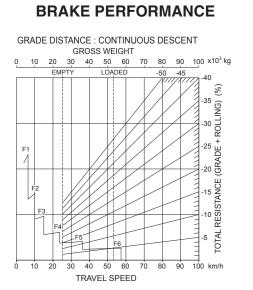
2 SERVICE REFILL CAPACITIES

Fuel tank DEF tank Engine oil Torque converter, transmission and	32.8 ltr 8.7 U.S. gal
retarder cooling Differentials (total) Final drives (total) Hydraulic system Suspension (total)	71.5 ltr 18.9 U.S. gal 23 ltr 6.1 U.S. gal 103 ltr 27.2 U.S. gal

SPECIFICATIONS







EQUIPMENT

STANDARD EQUIPMENT FOR BASE MACHINE

- Air cleaner, dry type, double elements
- Air cleaner dust level indicator
- Air pre-cleaner
- Alternator, 90 A, 24 V Alarm, backup
- Anti-slip material on fenders
- Auxiliary steering system, automatic, electric
- Back-up lamp
- Batteries, 2 x 12 V/200 Ah
- Battery disconnect
- Centralized greasing
- Color rear view camera and monitor
- Coolant temperature alarm and lamp
- Dump counter
- Ecology Guidance
- Electronic hoist control system
- Electric circuit breaker, 24 V Electric priming fuel pump
- Electronic pump for hydraulic tilt cab Engine, Komatsu SAA6D125E-7
- Engine underguard
- Engine shutdown secondary switch
- Front view mirror
- Full-automatic F6-R2 transmission with lock-up torque converter & K-ATOMiC shift control
- Hazard lamps

- Hand rails for platform and ladder
- Headlights, front (high and low) Heated rearview mirrors, LH and RH side
- Horn. electric
- Hydraulic driven cooling fan, for after cooler
- Hydraulic driven cooling fan, for radiator
- Hydropneumatic suspension, front and rear Interaxle lockup, wet disc clutch type, controlled by KTCS
- Komatsu Traction Control System (KTCS)
- Komatsu Diesel Particulate Filter (KDPF)
- KOMTRAX[®]
- Ladders LH side
- Mud guards
- Parking brake
- Payload Meter (PLM)
- Protective grille for rear window
- Propeller shaft guards, front and rear
- Provision for tailgate
- Retarder/brake system
- Rims for 23.5 x 25, set of 6
- ROPS/FOPS cab Level 2
- 2 x DC12V electrical outlets
- 12V cigarette lighter
- Air conditioner/Heater/Defroster
- AM/FM radio with AUX terminal

Body, exhaust heated, 17.1 m³ 22.4 yd³

Ashtrav

- Color LCD/TFT multi-monitor
- Cup holder
- Floor mat
- Operator seat, reclining, air suspension type with 3-point retractable seat belt, 76 mm 3" width lap belt, 50 mm 2" width shoulder belt
- Passenger seat with 2-point retractable seat belt, 76 mm 3" width
- Power window (LH)
- Space for lunch box
- Sliding window (RH)
- Steering wheel, tilt and telescopic
- Sun visor, front window
- Tiltable ROPS cab with FOPS, sound suppression type
- Windshield washer and wiper, front and rear
- Selective Catalytic Reduction (SCR) system
- Starting motor, 7.5 kW
- Steering joint locking assembly
- Step (right side)
- Stop, tail, and turn signal lamps (LED) Tool box
- Transmission underguard
- Two mode engine power system (Economy and Power)
- Variable Geometry Turbocharger (VGT)
- Work lamps, LH and RH side

19

- **OPTIONAL EQUIPMENT**
- 23.5 x 25 tires
- 750/65 B25 rims
- 750/65 R25 tires

Body, 17.1 m3 22.4 yd3

Tail gate, scissors type



AESS870-03

©2017 Komatsu America Corp.

Printed in USA

AD06(1.5M)OTP

06/17 (EV-1)



Note: All comparisons and claims of improved performance made herein are made with respect to the prior Komatsu model unless otherwise specifically stated.

www.komatsuamerica.com

Komatsu America Corp. is an authorized licensee of Komatsu Ltd. Materials and specifications are subject to change without notice Komatsu Care®, KOMTBAX® and KOMTBAX Plus® are registered trademarks of Komatsu Ltd.

KOMATSU[®], Komatsu Care[®], KOMTRAX[®] and KOMTRAX Plus[®] are registered trademarks of Komatsu Ltd. All other trademarks and service marks used herein are the property of Komatsu Ltd., Komatsu America Corp. or their respective owners or licensees.